

Broadband CATV Diplexer 5 - 42 / 54 - 1000 MHz

Rev.V1

Features

- 75 Ohm
- SMT unit
- RoHS compliant
- Excellent temperature stability
- **Excellent repeatability**



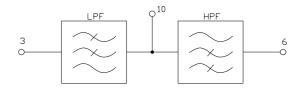
M/A-COM's MAFL-011013 is a low cost, SMT diplex filter designed for CATV, DTV, DBS, cable modem

Electrical specifications: $T_A = 25 \,^{\circ}\text{C}$, $Z_0 = 75 \,^{\circ}\text{C}$

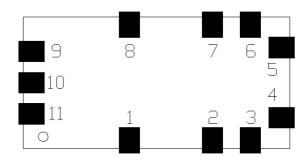
Parameter	Units	Min.	Тур.	Max.
Insertion loss				
5-42 MHz 54-1000 MHz	dB dB		0.5 0.5	1.1 1.2
Isolation				
5-37 MHz 37-42 MHz	dB dB	50 43	55 48	_
42-54 MHz	dB	16	19	_
54-100 MHz 100-600 MHz 600-1000 MHz	dB dB dB	45 50 45	50 55 50	
Return loss				
5-42 MHz 54-1000 MHz	dB dB	12 12	16 16	_



Schematic



Pin Configuration



Function	Pin number	
Ground	1, 2, 4, 5, 7, 8, 9, 11	
Low pass port	3	
High pass port	6	
Common	10	

Recommended Maximum Ratings

Parameter	Absolute maximum	
RF power	250mW	
DC current	30mA	
Operating temperature	-40℃ to +85℃	
Storage temperature	-40℃ to +85℃	

ADVANCED: Data Sheets contain information regarding a product M/A-COM Technology Solutions is considering for development. Performance is based on target specifications, simulated results, and/or prototype measurements. Commitment to develop is not guaranteed.

PRELIMINARY: Data Sheets contain information regarding a product M/A-COM Technology Solutions has under development. Performance is based on engineering tests. Specifications are

typical. Mechanical outline has been fixed. Engineering samples and/or test data may be available. Commitment to produce in volume is not guaranteed.

Visit www.macomtech.com for additional data sheets and product information.

M/A-COM Technology Solutions Inc. and its affiliates reserve the right to make changes to the product(s) or information contained herein without notice.

^{*} Restrictions on Hazardous Substances, European Union Directive 2002/95/EC

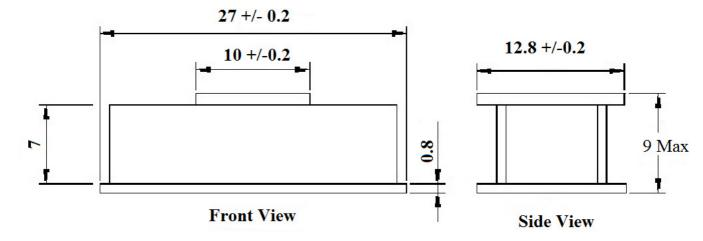
[•] North America Tel: 800.366.2266 • Europe Tel: +353.21.244.6400 • India Tel: +91.80.43537383 • China Tel: +86.21.2407.1588

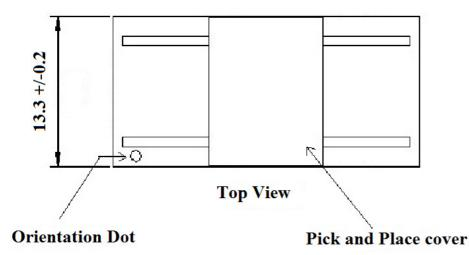


Broadband CATV Diplexer 5 - 42 / 54 - 1000 MHz

Rev.V1

Filter Dimensions





Dimensions are millimeters. Tolerance: ± 0.2mm

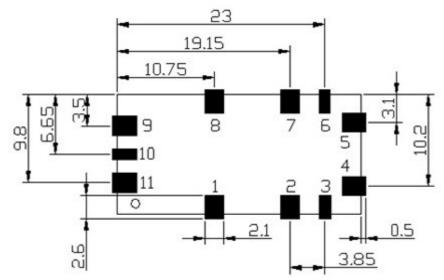
typical. Mechanical outline has been fixed. Engineering samples and/or test data may be available. Commitment to produce in volume is not guaranteed.



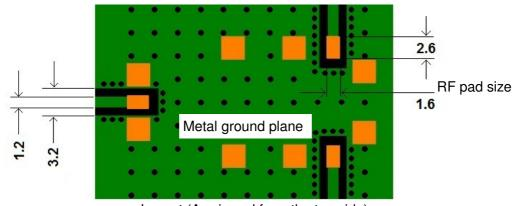
Broadband CATV Diplexer 5 - 42 / 54 - 1000 MHz

Rev.V1

Recommended application PCB



Footprint (As viewed from the top side)



Layout (As viewed from the top side)

Dimensions are millimeters.

Tolerance: $.x \pm 0.1$, $.xx \pm 0.05$, except where specified.

Layout notes:

- Track dimension = 1.2mm
- Gap dimension = 1.0mm
- It is not recommended to run RF tracks under the filter unless they are greater than 1.6mm below the base
 of the filter.
- RF shield should be kept a minimum of 20mm above the filter.
- The filter substrate is 0.8mm thick FR-4 material. A metal ground is required on the top layer of the Application PCB directly underneath the filter. This metal ground plane of the application PCB is connected to the ground plane on the bottom of the filter substrate and forms a 75 Ω co-planar wave guide for the input and output RF transmission lines.

Visit www.macomtech.com for additional data sheets and product information.



Broadband CATV Diplexer 5 - 42 / 54 - 1000 MHz

0

-10

-15

-20

-30

-35

-40

-45 -50

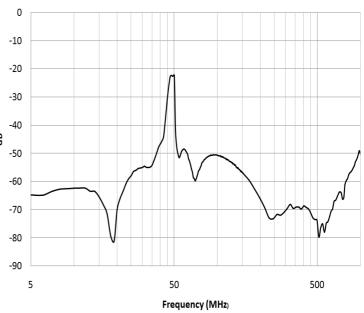
岩 -25

Rev.V1

Typical performance: $T_A = 25 \,^{\circ}\text{C}$, $Z_0 = 75 \,^{\circ}\text{C}$

Input return loss dВ

Isolation



High pass filter insertion loss

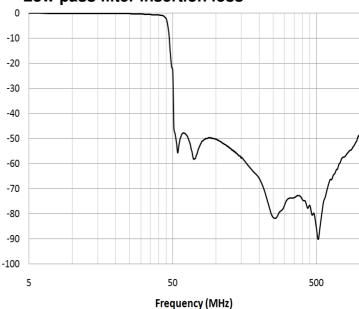
50

Frequency (MHz)

500

0 -10 -20 -30 **8** -40 -50 -60 -70 -80 500 50 Frequency (MHz)

Low pass filter insertion loss



ADVANCED: Data Sheets contain information regarding a product M/A-COM Technology Solutions is considering for development. Performance is based on target specifications, simulated results, and/or prototype measurements. Commitment to develop is not guaranteed.

PRELIMINARY: Data Sheets contain information regarding a product M/A-COM Technology Solutions has under development. Performance is based on engineering tests. Specifications are

typical. Mechanical outline has been fixed. Engineering samples and/or test data may be available. Commitment to produce in volume is not guaranteed.

• North America Tel: 800.366.2266 • Europe Tel: +353.21.244.6400

• India Tel: +91.80.43537383

• China Tel: +86.21.2407.1588

Visit www.macomtech.com for additional data sheets and product information.

M/A-COM Technology Solutions Inc. and its affiliates reserve the right to make changes to the product(s) or information contained herein without notice.



Broadband CATV Diplexer 5 - 42 / 54 - 1000 MHz

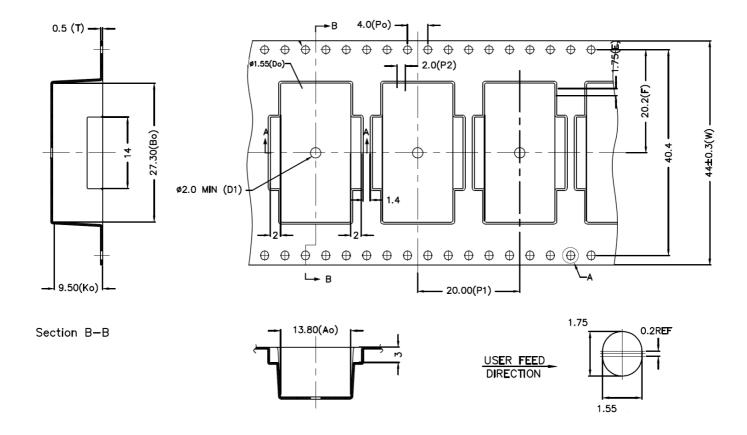
Rev.V1

Tape & Reel Information

Parameter	Units	Value
Qty per reel	-	200
Reel Size	mm	330
Tape Width	mm	44.00
Pitch	mm	20.00
Ao	mm	13.80
Во	mm	27.30
Ko	mm	9.50
Orientation	-	F30
Reference Application Note ANI-019 for orientation		

Ordering Information

Part Number	Package	
MAFL-011013	Tape & Reel	



typical. Mechanical outline has been fixed. Engineering samples and/or test data may be available. Commitment to produce in volume is not guaranteed.

- North America Tel: 800.366.2266 Europe Tel: +353.21.244.6400
- India Tel: +91.80.43537383
- China Tel: +86.21.2407.1588 Visit www.macomtech.com for additional data sheets and product information.