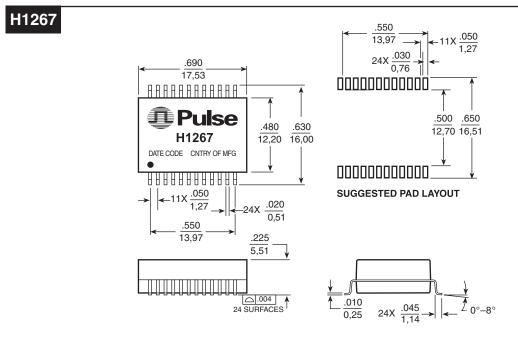


- Meets IEEE802.3 and ANSI X3.263 standards, including 350 μH OCL with 8 mA DC bias
- Pin-compatible to Pulse Gigabit Ethernet part numbers H5004 and H5007

Electrical Specifications @ 25°C — Operating Temperature 0°C to +70°C													
Part Number	Turns Ratio (±5%)		Insertion Loss (dB MAX)	Return Loss (dB MIN)			Crosstalk (dB MIN)			Differential to Common Mode Rejection (db MIN)			Hipot (Vrms MIN)
	Receive	Transmit	100 kHz-100 MHz	30 MHz	60 MHz	80 Mhz	30 MHz	60 MHz	80 Mhz	30 MHz	60 MHz	100 MHz	
H1267	1CT:1CT	1CT:1CT	-1.0	-16	-12	-12	-40	-40	-35	-42	-37	-33	1500

Mechanical



Dimensions: Inches

mm

Unless otherwise specified all tolerances are $\pm .010$ 0.25

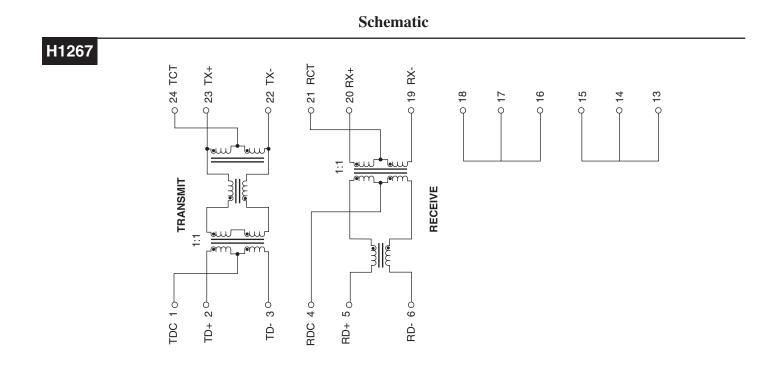
When ordering Tape & Reel packaging add the suffix "T" to the part number, such as "H1267T."

 Weight
 .2.7 grams

 Tape & Reel
 .300/reel

 Tube
 .25/tube





Application Notes

The Fast Ethernet to Gigabit Ethernet interchangeable design is a design concept that allows design engineers to design a network applications board that can support both Fast Ethernet (10/100Base-T) and Gigabit Ethernet (1000Base-T) applications by simply replacing several components without having to re-design the whole board.

Two components that play a part in this design are the Ethernet silicon and the transformer. Both the silicon and the transformer for both 10/100 and gigabit must have footprint compatibility. This footprint compatibility will mean a single board layout for the interface between the Ethernet silicon and the transformer of either 10/100 or gigabit applications.

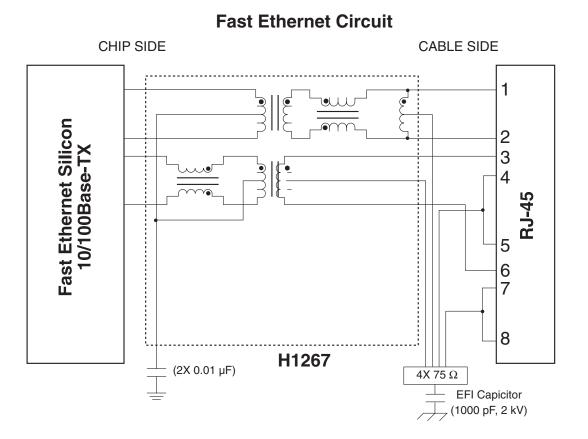
Presently, if a network design engineer wants to design a 10/100 card, he would have to choose a 10/100 transformer. If the engineer wants to design a gigabit card, he would have to choose a gigabit transformer. This leads to two different designs (board layout) for two different applications.

The objective of interchangeable design is to allow the engineer to utilize the same design (and board layout) for 10/100 and for a gigabit design (and vice versa) with minimal change as possible to the design.



Application Circuit

H1267

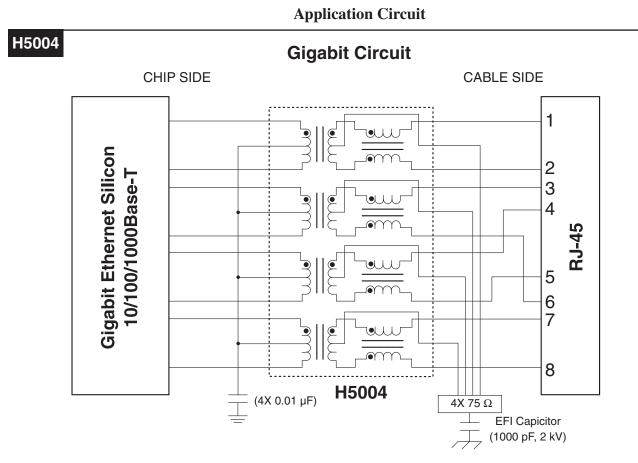


The above circuit is a simple interface for a Fast Ethernet tranformer connecting to both the Fast Ethernet silicon and the RJ-45 connector. In order to design a gigabit application, simply replace the Fast Ethernet Silicon, the Fast Ethernet transformer and the rest of the passive components with a gigabit ethernet silicon, a gigabit transformer and the rest of the passive components.

It is highly recommended that the cable side Center Taps of each transformer be terminated to 75 Ω resistors and that the four center taps be terminated to an EFI capacitor prior to ground termination.

USA 858 674 8100 • UK 44 1483 401 700 • France 33 3 84 35 04 04 • Singapore 65 6287 8998 • Shanghai 86 21 32181071 • China 86 769 5538070 • Taiwan 886 2 26980228 www.pulseeng.com 3 H342.B (8/05)





The above circuit is a simple interface for a gigabit transformer connectiong to both the Gigabit Ethernet silicon and the RJ-45 connector.

It is highly recommended that the cable side Center Taps of each transformer be terminated to 75 Ω resistors and that the four center taps be terminated to an EFI capacitor prior to ground termination.



H5007 **Gigabit Circuit** CHIP SIDE CABLE SIDE 1 **Gigabit Ethernet Silicon** 2 10/100/1000Base-T 3 4 **RJ-45** 5 6 7 8 H5007 (4X 0.01 µF) 4X 75 Ω **EFI** Capicitor

Application Circuit

The above circuit is a simple interface for a gigabit transformer connectiong to both the Gigabit Ethernet silicon and the RJ-45 connector.

It is highly recommended that the cable side Center Taps of each transformer be terminated to 75 Ω resistors and that the four center taps be terminated to an EFI capacitor prior to ground termination.

For More Information:

Pulse Worldwide Headquarters 12220 World Trade Drive San Diego, CA 92128 U.S.A. www.pulseeng.com	Surrey Research Park Guildford, Surrey GU2 5RE United Kingdom	Pulse Southern Europe Zone Industrielle F-39270 Orgelet France	Pulse China Headquarters No. 1 Industrial District Changan, Dongguan China	No. 819 Nanjing West Rd Shanghai China	Pulse South Asia 150 Kampong Ampat #07-01/02 KA Centre Singapore 368324	Pulse North Asia 3F-4, No. 81, Sec. 1 Hsin Tai Wu Road Hsi-Chih Taipei Hsien Taiwan
TEL: 858 674 8100	TEL: 44 1483 401700	TEL: 33 3 84 35 04 04	TEL: 86 769 5538070	TEL: 86 21 32181071	TEL: 65 6287 8998	TEL: 886 2 26980228
FAX: 858 674 8262	FAX: 44 1483 401701	FAX: 33 3 84 25 46 41	FAX: 86 769 5538870	FAX: 86 21 32181396	FAX: 65 6280 0080	FAX: 886 2 26980948

Performance warranty of products offered on this data sheet is limited to the parameters specified. Data is subject to change without notice. Other brand and product names mentioned herein may be trademarks or registered trademarks of their respective owners. © Copyright, 2005. Pulse Engineering, Inc. All rights reserved.

www.pulseeng.com