





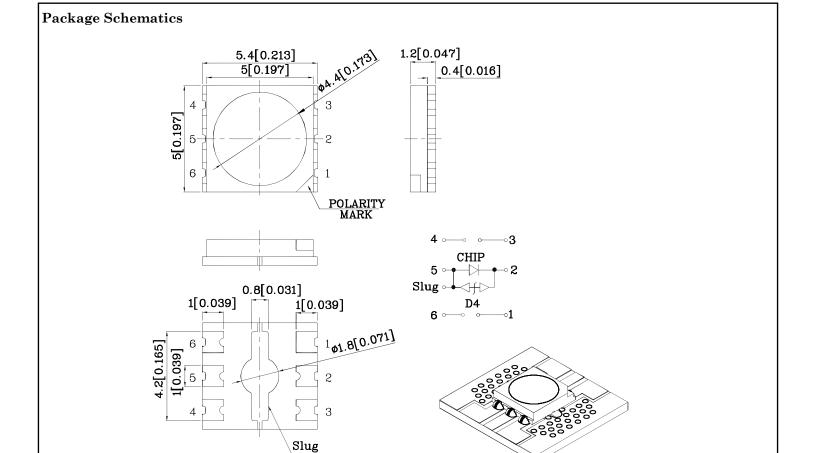
Features

- \bullet 5.0mm X 5.0mm X 1.2mm SMD LED
- Zener diode provided for ESD protection
- IR-reflow compatible
- Standard Package: 500pcs / Reel
- \bullet MSL (Moisture Sensitivity Level): 3
- RoHS compliant





ATTENTION
OBSERVE PRECAUTIONS FOR HANDLING ELECTROSTATIC DISCHARGE SENSITIVE DEVICES



Notes:

- 1. All dimensions are in millimeters (inches).
- 2. Tolerance is $\pm 0.25 (0.01")$ unless otherwise noted.
- 3. Specifications are subject to change without notice.
- 4. The device has a single mounting surface. The device must be mounted according to the specifications.

NOV 21,2013

XDSB6292 V3-Z Layout: Maggie L.

5.0mm x 5.0mm SURFACE MOUNT LED LAMP

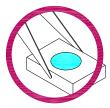




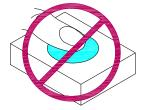
Handling Precautions

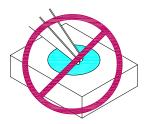
Compare to epoxy encapsulant that is hard and brittle, silicone is softer and flexible. Although its characteristic significantly reduces thermal stress, it is more susceptible to damage by external mechanical force. As a result, special handling precautions need to be observed during assembly using silicone encapsulated LED products. Failure to comply might lead to damage and premature failure of the LED.

1. Handle the component along the side surfaces by using forceps or appropriate tools.

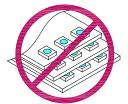


2. Do not directly touch or handle the silicone lens surface. It may damage the internal circuitry.

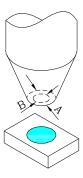




3. Do not stack together assembled PCBs containing exposed LEDs. Impact may scratch the silicone lens or damage the internal circuitry.



- 4.1. The inner diameter of the SMD pickup nozzle should not exceed the size of the LED to prevent air leaks.
- 4.2. A pliable material is suggested for the nozzle tip to avoid scratching or damaging the LED surface during pickup.
- 4.3. The dimensions of the component must be accurately programmed in the pick-and-place machine to insure precise pickup and avoid damage during production.

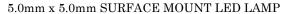


5. As silicone encapsulation is permeable to gases, some corrosive substances such as H₂S might corrode silver plating of leadframe. Special care should be taken if an LED with silicone encapsulation is to be used near such substances.

NOV 21,2013



Part Number: XZMDH146S





Part Number	Dice	Lens-color	Luminous Intensity CIE127-2007* $(I_F=350 \mathrm{mA})$ [2] cd		Lens-color $\begin{array}{ccc} {\rm CIE}127\text{-}2007^* & {\rm CIE}127\text{-}2007^* \\ {\rm (I_F=350mA)}\ [2] & {\rm (I_F=350mA)}[2] \end{array}$		7-2007* 0mA)[2]	Viewing Angle 2 0 1/2 [1]
			Min.	Typ.	Min.	Тур.		
XZMDH146S	Red (AlGaInP)	Water Clear	5*	7.99*	29*	39.7*	120°	

Notes:

- $1. \theta 1/2$ is the angle from optical centerline where the luminous intensity is 1/2 of the optical peak value.
- 2. Luminous intensity/ luminous Flux: +/-15%. *LEDs are binned according to their luminous flux.

Absolute Maximum Ratings at TA=25°C

Parameter	Symbol	Value	Unit
Power dissipation	PD	1.05	W
Junction temperature	TJ	110	°C
Reverse Voltage	VR	5	V
Operating Temperature	Тор	-40 To +100	°C
Storage Temperature	Tstg	-40 To +110	°C
DC Forward Current [1]	IF	350	mA
Peak Forward Current [2]	IFM	500	mA
Thermal resistance	Rth j-a	62	°C/W
Electrostatic Discharge Threshold (HBM)		8000	V

Notes

 $1. \ Results \ from \ mounting \ on \ metal \ core \ PCB, \ mounted \ on \ pc \ board-metal \ core \ PCB \ is \ recommend \ for \ lowest \ thermal \ resistance.$

2. 1/10 Duty Cycle, 0.1ms Pulse Width.

Electrical / Optical Characteristics at Ta=25°C

Parameter	Symbol	Value	Unit	
Wavelength at peak emission IF = 350 mA CIE127-2007* [Typ.]	λpeak	640*	nm	
Dominant Wavelength IF = 350mA CIE127-2007* [Typ.]	λdom [1]	625*	nm	
Spectral bandwidth at 50% Φ REL MAX $$ If = 350mA $$ [Typ.]	$\triangle \lambda$	20	nm	
Forward Voltage IF=350mA [Min.]		-	V	
Forward Voltage IF=350mA [Typ.]	VF [2]	2.5		
Forward Voltage IF=350mA [Max.]		3.0		
Allowable Reverse Current [Max.]	IR	85	mA	
Temperature coefficient of λ peak IF = 350mA, - 10°C \leq T \leq 100°C [Typ.]	TCλpeak	0.14	nm/°C	
Temperature coefficient of λ dom IF = 350mA, \cdot 10°C \leq T \leq 100°C [Typ.]	TCλdom	0.12	nm/°C	
Temperature coefficient of VF $IF = 350 mA, -10 {\rm ^{\circ}C} \le T \le 100 {\rm ^{\circ}C} [Typ.]$	TCv	-3.0	mV/°C	

Notes:

1.Wavelength: +/-1nm.

NOV 21,2013

XDSB6292 V3-Z Layout: Maggie L.

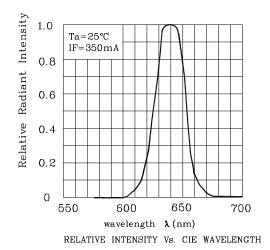
^{*} Luminous Intensity/Luminous Flux value is in accordance with CIE127-2007 standards.

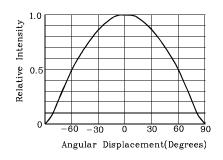
^{2.} Forward Voltage: +/-0.1V.

^{*}wavelength value is in accordance with CIE127-2007 standards.

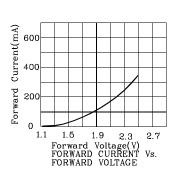


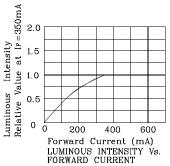


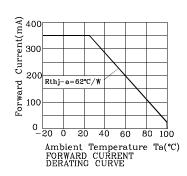


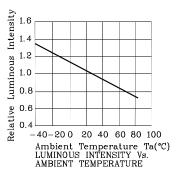


❖ MDH



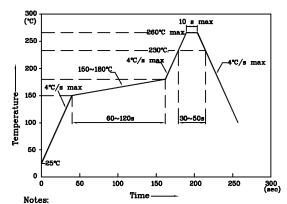






LED is recommended for reflow soldering and soldering profile is shown below.

Reflow Soldering Profile for SMD Products (Pb-Free Components)

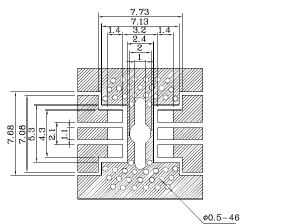


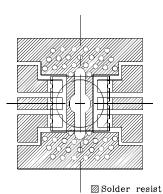
- 1. Maximum soldering temperature should not exceed 260°C
- 2. Recommended reflow temperature: 145°C-260°C
- 3. Do not put stress to the epoxy resin during high temperatures conditions



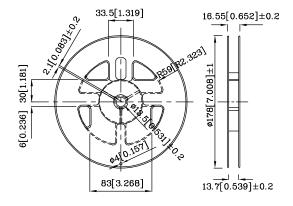


♦ Recommended Soldering Pattern (Units: mm; Tolerance: ± 0.1)

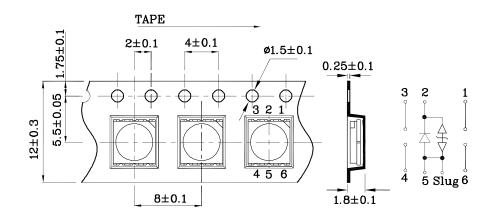




* Reel Dimension



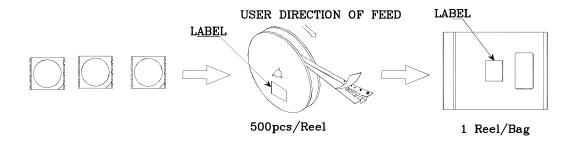
Tape Specification (Units:mm)

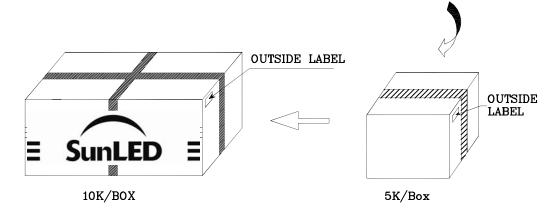


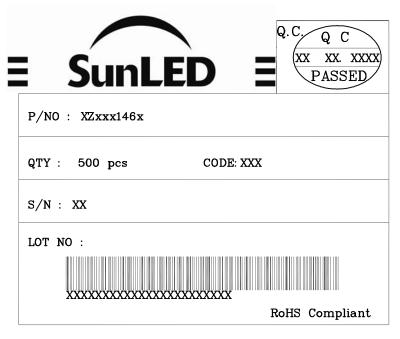




PACKING & LABEL SPECIFICATIONS







TERMS OF USE

- $1.\ Data\ presented\ in\ this\ document\ reflect\ statistical\ figures\ and\ should\ be\ treated\ as\ technical\ reference\ only.$
- 2. Contents within this document are subject to improvement and enhancement changes without notice.
- 3. The product(s) in this document are designed to be operated within the electrical and environmental specifications indicated on the datasheet. User accepts full risk and responsibility when operating the product(s) beyond their intended specifications.
- 4. The product(s) described in this document are intended for electronic applications in which a person's life is not reliant upon the LED. Please consult with a SunLED representative for special applications where the LED may have a direct impact on a person's life.
- 5. The contents within this document may not be altered without prior consent by SunLED.
- 6. Additional technical notes are available at http://www.SunLEDusa.com/TechnicalNotes.asp

NOV 21,2013 XDSB6292 V3-Z Layout: Maggie L.